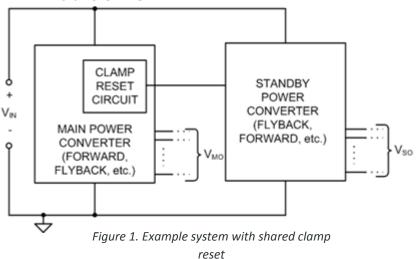
## **Shared Clamp Reset Circuit**

## Description

Two power converters may share a clamp reset circuit. The clamp reset circuit may clamp excess voltage to prevent damage or reset/manage the magnetizing energy of the transformer.



## Benefits

- Reduce component count
- Lower system cost
- Could be used with: main and standby power converters

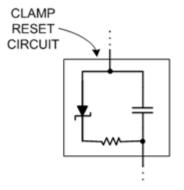


Figure 2. Example clamp reset circuit



## **Shared Clamp Reset Circuit**

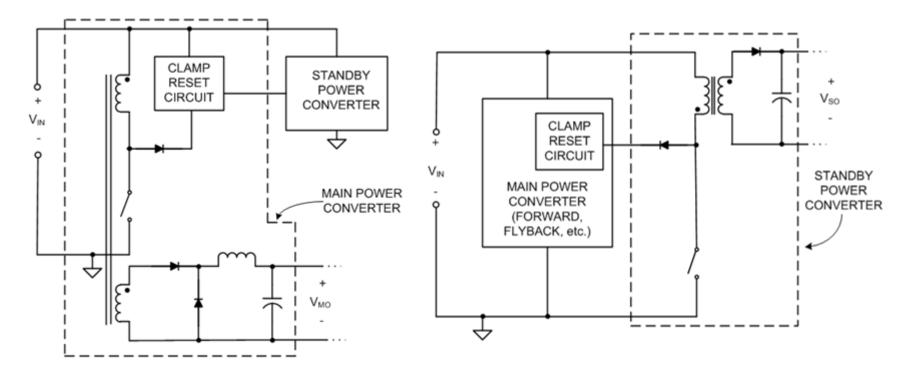


Figure 3. Forward as an example main power converter

Figure 4. Flyback as an example standy power converter

